

Olivéri



We are thrilled to announce that Oliveri is expanding into care products designed specifically for people with disabilities or mobility issues. We believe that everyone deserves access to high-quality, affordable and reliable Oliveri products that meet their unique needs and preferences no matter their circumstance.

Oliveri is committed to serving the disability community by providing products that make daily living easier, more comfortable and more enjoyable without compromising on quality.

We recognise that people with disabilities face numerous challenges in their lives, including limited mobility, sensory impairments and other health conditions. We want to address these challenges by offering a range of products that are specially designed to meet the needs of people with disabilities. We have worked closely with DDA Disability Access Consultants to ensure that our products are effective, safe and user-friendly.

Our team at Oliveri is passionate about helping people with disabilities to live their lives to the fullest and we believe our Care range products can make a real difference in the lives of our customers.

Thank you for your support and trust and we hope you find this new range empowering and transformative.

Contents

Olivéri

Kitchen sinks	6
Basins	10
Toilet suites	14
Grab rails	22
Care accessories	32
Care handles	38





Kitchen sinks

Puro single bowl topmount sink

with drainer

PU2820

Reversible sink

Your installer will install sink depending on which side you require your sink's bowl and drainer.

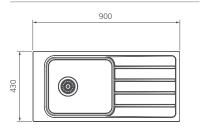
Also available with 1 taphole (PU2825)





Sink size	900W x 430H mm
Bowl size	Main Bowl: 330W x 390H x 150D / 17L
Construction	2 piece, bowls and drainer seam welded
Material	304 grade, 18/10 polished stainless steel (0.8 mm thick)
Heat protection	Supplied with insulation pad to bottom of bowl
Installation	Topmount recommended
Fixings	Adjustable clips and sealing foam supplied
Min cabinet size	500 mm
Tap holes	Available 0 or 1 tap hole (specify when ordering)
Waste fittings	1 x 90 mm basket waste included
Overflow	Not available
Carton size	986 x 518 x 230 mm
Weight	5.0 kg
Warranty	Lifetime manufacturer's warranty (refer to oliveri.com.au)
Maintenance and care instructions	All surfaces should be cleaned with mild liquid detergent or soap and water. To maintain the shine on your Oliveri stainless steel sink, we recommended the use of any of the easy to obtain, non-abrasive stainless steel cleaners or metal polishes.

Top view



Side view



Included accessories



AC14Basket Waste



Kitchen sinks

Puro single bowl topmount sink

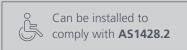
PU2850

Reversible sink

Your installer will install depending on which side you require your sink's waste outlet/tap.

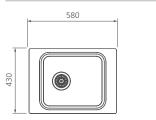
Also available with 1 taphole (PU2855)



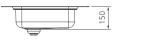


Sink size	580W x 430H mm
Bowl size	Main Bowl: 330W x 390H x 150D / 17L
Construction	2 piece, bowls and drainer seam welded
Material	304 grade, 18/10 polished stainless steel (0.8 mm thick)
Heat protection	Supplied with insulation pad to bottom of bowl
Installation	Topmount recommended
Fixings	Adjustable clips and sealing foam supplied
Min cabinet size	500 mm
Tap holes	Available 0 or 1 tap hole (specify when ordering)
Waste fittings	1 x 90 mm basket waste included
Overflow	Not available
Carton size	666 x 518 x 230 mm
Weight	4.0 kg
Warranty	Lifetime manufacturer's warranty (refer to oliveri.com.au)
Maintenance and care instructions	All surfaces should be cleaned with mild liquid detergent or soap and water. To maintain the shine on your Oliveri stainless steel sink, we recommended the use of any of the easy to obtain, non-abrasive stainless steel cleaners or metal polishes.

Top view



Side view



Included accessories



AC14Basket Waste



Basins

Munich wall hung basin

with shelf (left hand)

MU005WH

Colour

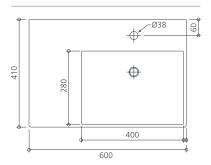
White



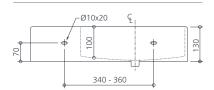


Tap holes	1 tap hole
Waste outlet	Pop up waste sold separately
Overflow	Included (with plastic chrome plated overflow ring)
Basin size	600W x 410H x 130D mm
Bowl size	400W x 280H x 100D mm
Bowl capacity	11.2L
Material	Vitreous china
Installation	Wall hung
Weight	17.0kg
Commercial warranty	10 years replacement parts, 1 year labour (refer to oliveri.com.au)
Maintenance and care instructions	All surfaces should be cleaned with mild liquid detergent or soap and water. Do not use cream cleaners or citrus based cleaning products, as they are abrasive. Use of unsuitable cleaning agents may damage the surface. Any damage caused in this way will not be covered by warranty.

Top view



Side view



Basins

Munich wall hung basin

with shelf (right hand)

MU006WH

Colour

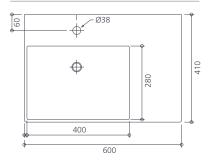
White



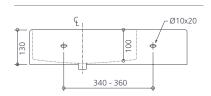


Tap holes	1 tap hole
Waste outlet	Pop up waste sold separately
Overflow	Included (with plastic chrome plated overflow ring)
Basin size	600W x 410H x 130D mm
Bowl size	400W x 280H x 100D mm
Bowl capacity	11.2L
Material	Vitreous china
Installation	Wall hung
Weight	17.0kg
Commercial warranty	10 years replacement parts, 1 year labour (refer to oliveri.com.au)
Maintenance and care instructions	All surfaces should be cleaned with mild liquid detergent or soap and water. Do not use cream cleaners or citrus based cleaning products, as they are abrasive. Use of unsuitable cleaning agents may damage the surface. Any damage caused in this way will not be covered by warranty.

Top view



Side view



Toilet suites

Vienna back to wall care toilet suite

with grey seat and buttons

Full suite: VI201C-G

Pan: VI201C-P Cistern: VI201C-C Seat: ACC201-4CG Buttons: ACC201-7CG

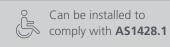
WELs Rating

4 star, 3.5L avg flush volume

Colours

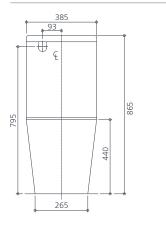
White / Grey seat



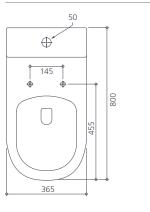


Pan	Rimless/Easy-clean design
Trap(s)	Universal trap for S or P-trap installations. S-trap set out 140mm - 250mm as standard. P-trap set out 180mm floor to centre of outlet.
Cistern	R&T dual flush cistern (4.5L/3L) with raised grey cistern buttons
Fixing	The cistern is fixed directly to the pan with a robust concealed base fixing.
Seat	Lock-in single flap grey toilet seat is provided as standard. UF compression moulded toilet seat, fitted with buffers and metal hinges.
Installation	AS1428 Compliance: Refer to the latest standard to ensure installation meets the requirements. The installation of the toilet suite shall be in accordance with the normal minimum drain line grade requirements in AS/ NZS 3500.2
Materials	Vitreous china
Weight	Pan 44.1kg, cistern 14.2kg
Parts list	Pan, cistern, buttons, seat, hinges, S-trap connector, seal ring, fixing plate, fixing screw, floor fixing screw
Commercial warranty	10 years vitreous china cistern and pan replacement of product; 5 years replacement seat; 2 years valves and fittings; 1 year seals, buttons and labour (refer to oliveri.com.au)
Maintenance and care instructions	All surfaces should be cleaned with mild liquid detergent or soap and water. Do not use cream cleaners or citrus based cleaning products, as they are abrasive. Use of unsuitable cleaning agents may damage the surface. Any damage caused in this way will not be covered by warranty.

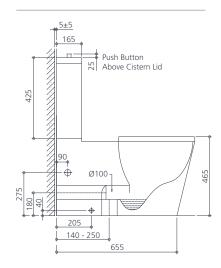
Front view



Top view



Side view



Toilet suites

Vienna back to wall care toilet suite

with blue seat and buttons

Full suite: VI201C-B

Pan: VI201C-P Cistern: VI201C-C Seat: ACC201-6CB Buttons: ACC201-8CB

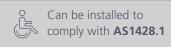
WELs Rating

4 star, 3.5L avg flush volume

Colours

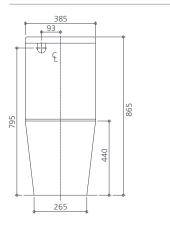
White / Blue seat



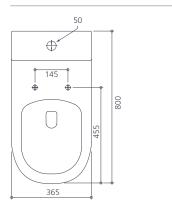


Pan	Rimless/Easy-clean design
Trap(s)	Universal trap for S or P-trap installations. S-trap set out 140mm - 250mm as standard. P-trap set out 180mm floor to centre of outlet.
Cistern	R&T dual flush cistern (4.5L/3L) with raised blue cistern buttons
Fixing	The cistern is fixed directly to the pan with a robust concealed base fixing.
Seat	Lock-in single flap blue toilet seat is provided as standard. UF compression moulded toilet seat, fitted with buffers and metal hinges.
Colours	White / blue seat
Installation	AS1428 Compliance: Refer to the latest standard to ensure installation meets the requirements. The installation of the toilet suite shall be in accordance with the normal minimum drain line grade requirements in AS/ NZS 3500.2
Materials	Vitreous china
Weight	Pan 44.1kg, cistern 14.2kg
Parts list	Pan, cistern, buttons, seat, hinges, S-trap connector, seal ring, fixing plate, fixing screw, floor fixing screw
Commercial warranty	10 years vitreous china cistern and pan replacement of product; 5 years replacement seat; 2 years valves and fittings; 1 year seals, buttons and labour (refer to oliveri.com.au)
Maintenance and care instructions	All surfaces should be cleaned with mild liquid detergent or soap and water. Do not use cream cleaners or citrus based cleaning products, as they are abrasive. Use of unsuitable cleaning agents may damage the surface. Any damage caused in this way will not be covered by warranty.

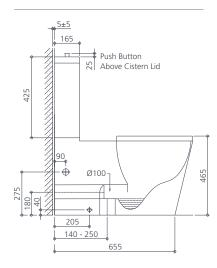
Front view



Top view



Side view



Toilet suites

Vienna wall faced care toilet suite

with grey seat

Full suite: VI202C-G

Pan: VI202C

Cistern: ACCIWRTC Seat: ACC201-4CG

Suite includes

- Rimless Pan
- Lock-in, single flap grey seat
- R&T dual flush concealed cistern
- Brushed chrome raised button push plate
- Fittings & fixtures

WELs Rating

4 star, 3.5L avg flush volume

Colours

White / Grey seat

Push plate

Brushed chrome raised button push plate



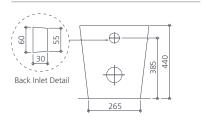




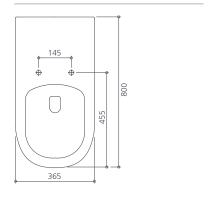
Can be installed to comply with **AS1428.1**

Pan	Box rimless design
Trap(s)	Universal trap for S or P-trap installations. S-trap set out 140mm - 250mm as standard. P-trap set out 180mm floor to centre of outlet.
Cistern	R&T dual flush concealed cistern (4.5L/3L, 3.5L avg flush volume)
Flush plate	Brushed chrome raised pneumatic buttons - AS 1428.1 compliant
Fixing	The toilet is fixed with R&T concealed water tank in wall.
Seat	Lock-in single flap grey toilet seat is provided as standard. UF compression moulded toilet seat, fitted with buffers and metal hinges.
Installation	AS1428 Compliance: Refer to the latest standard to ensure installation meets the requirements. The installation of the toilet suite shall be in accordance with the normal minimum drain line grade requirements in AS/ NZS 3500.2
Materials	Vitreous china
Weight	Pan 44.1kg, cistern 7.0kg
Parts list	Pan, seat, hinges, concealed cistern, push plate, S-trap connector, seal ring, fixing plate, fixing screw, floor fixing screw
Commercial warranty	10 years vitreous china pan replacement of product; 5 years replacement seat, cistern; 2 years valves and fittings; 1 year seals, buttons and labour (refer to oliveri.com.au)
Maintenance and care instructions	All surfaces should be cleaned with mild liquid detergent or soap and water. Do not use cream cleaners or citrus based cleaning products, as they are abrasive. Use of unsuitable cleaning agents may damage the surface. Any damage caused in this way will not be covered by warranty.

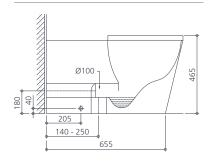
Front view



Top view



Side view



Toilet suites

Vienna wall faced care toilet suite

with blue seat

Full suite: VI202C-B

Pan: VI202C

Cistern: ACCIWRTC Seat: ACC201-6CB

Suite includes

- Rimless Pan
- Lock-in, single flap grey seat
- R&T dual flush concealed cistern
- Brushed chrome raised button push plate
- Fittings & fixtures

WELs Rating

4 star, 3.5L avg flush volume

Colours

White / Blue seat

Push plate

Brushed chrome raised button push plate



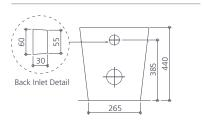




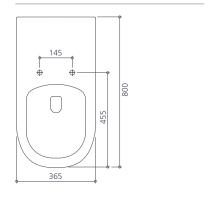
Can be installed to comply with **AS1428.1**

Pan	Box rimless design
Trap(s)	Universal trap for S or P-trap installations. S-trap set out 140mm - 250mm as standard. P-trap set out 180mm floor to centre of outlet
Cistern	R&T dual flush concealed cistern (4.5L/3L, 3.5L avg flush volume)
Flush plate	Brushed chrome raised pneumatic buttons - AS 1428.1 compliant
Fixing	The toilet is fixed with R&T concealed water tank in wall
Seat	Lock-in single flap blue toilet seat is provided as standard. UF compression moulded toilet seat, fitted with buffers and metal hinges
Installation	AS1428 Compliance: Refer to the latest standard to ensure installation meets the requirements. The installation of the toilet suite shall be in accordance with the normal minimum drain line grade requirements in AS/ NZS 3500.2
Materials	Vitreous china
Weight	Pan 44.1kg, cistern 7.0kg
Parts list	Pan, seat, hinges, concealed cistern, push plate, S-trap connector, seal ring, fixing plate, fixing screw, floor fixing screw
Commercial warranty	10 years vitreous china pan replacement of product; 5 years replacement seat, cistern; 2 years valves and fittings; 1 year seals, buttons and labour (refer to oliveri.com.au)
Maintenance and care instructions	All surfaces should be cleaned with mild liquid detergent or soap and water. Do not use cream cleaners or citrus based cleaning products, as they are abrasive. Use of unsuitable cleaning agents may damage the surface. Any damage caused in this way will not be covered by warranty.

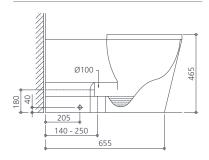
Front view



Top view




Side view



Holdfast straight grab rail

300mm

HF823-300



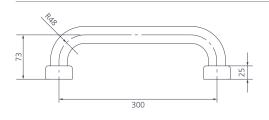


Rail size	Diameter 32mm
Application	Domestic and commercial care
Fixing	Brass base and connector with secure flange pin and cover to conceal wall fixings
Installation	Can be installed to comply with AS1428.1 (load rating > 1100 N)
Materials	Satin stainless steel 304 (1.2mm thick railing tube)
Weight	0.7kg
Parts list	Grab rail, flange covers and fixings
Commercial warranty	15 years replacement parts and 1 year labour (refer to oliveri.com.au)
Maintenance and care instructions	All surfaces should be cleaned with mild liquid detergent or soap and water. Do not use cream cleaners or citrus based cleaning products, as they are abrasive. Use of unsuitable cleaning agents may damage the surface. Any damage caused in this way will not be covered by warranty.

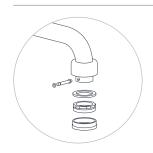




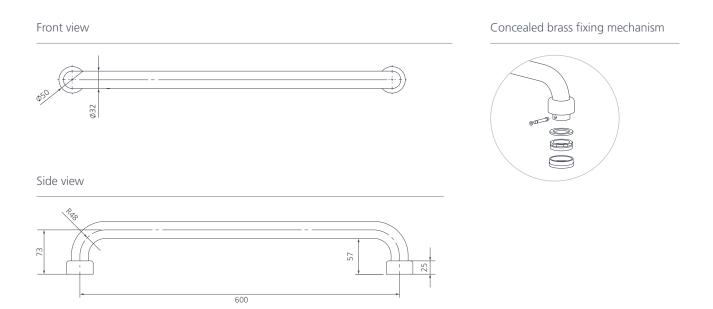
Side view



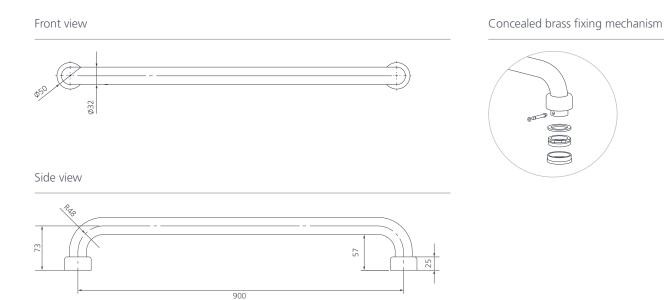
Concealed brass fixing mechanism



Holdfast straight grab rail Can be installed to 600mm comply with AS1428.1 HF823-600 Rail size Diameter 32mm **Application** Domestic and commercial care **Fixing** Brass base and connector with secure flange pin and cover to conceal wall fixings Installation Can be installed to comply with AS1428.1 (load rating > 1100 N) **Materials** Satin stainless steel 304 (1.2mm thick railing tube) Weight 1.0kg **Parts list** Grab rail, flange covers and fixings Commercial 15 years replacement parts and 1 year labour (refer to oliveri.com.au) warranty Maintenance All surfaces should be cleaned with mild liquid detergent or soap and water. Do not use cream and care cleaners or citrus based cleaning products, as they are abrasive. Use of unsuitable cleaning agents may damage the surface. Any damage caused in this way will not be covered by warranty. instructions



Holdfast straight grab rail Can be installed to 900mm comply with AS1428.1 HF823-900 Rail size Diameter 32mm **Application** Domestic and commercial care **Fixing** Brass base and connector with secure flange pin and cover to conceal wall fixings Installation Can be installed to comply with AS1428.1 (load rating > 1100 N) **Materials** Satin stainless steel 304 (1.2mm thick railing tube) Weight 1.3kg **Parts list** Grab rail, flange covers and fixings Commercial 15 years replacement parts and 1 year labour (refer to oliveri.com.au) warranty Maintenance All surfaces should be cleaned with mild liquid detergent or soap and water. Do not use cream and care cleaners or citrus based cleaning products, as they are abrasive. Use of unsuitable cleaning agents may damage the surface. Any damage caused in this way will not be covered by warranty. instructions



Holdfast vertical lock grab rail

HF814

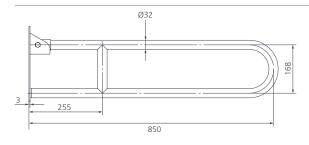


Can be installed to comply with **AS1428.1**

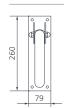


Rail size	Diameter 32mm
Application	Domestic and commercial care
Fixing	5 x fixing points (wall plug and screws supplied)
Installation	Can be installed to comply with AS1428.1 (load rating > 1100 N)
Materials	Satin stainless steel 304 (1.2mm thick railing tube)
Weight	2.4kg
Parts list	Grab rail, fixings
Commercial warranty	15 years replacement parts and 1 year labour (refer to oliveri.com.au)
Maintenance and care instructions	All surfaces should be cleaned with mild liquid detergent or soap and water. Do not use cream cleaners or citrus based cleaning products, as they are abrasive. Use of unsuitable cleaning agents may damage the surface. Any damage caused in this way will not be covered by warranty.

Front view



Side view

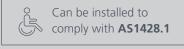


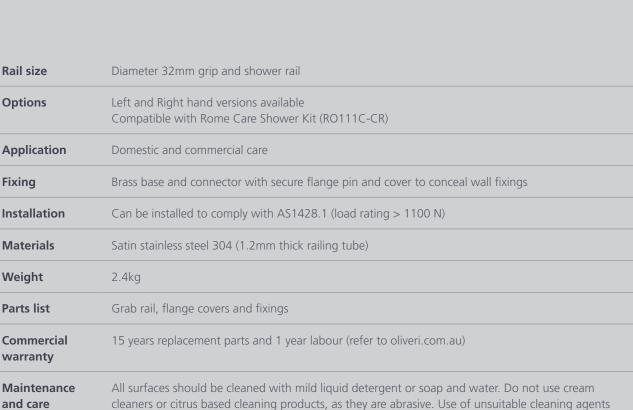
Holdfast inverted T shower rail

(left and right hand available)

HF871-LH HF871-RH



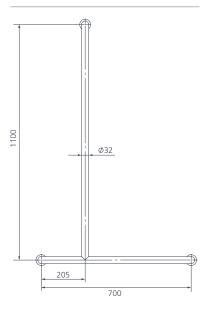




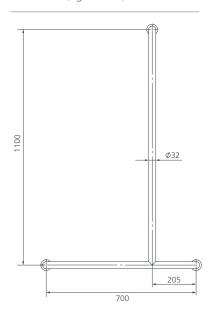
may damage the surface. Any damage caused in this way will not be covered by warranty.

instructions





Front view (right hand)



Side view




Concealed brass fixing mechanism



Holdfast 90 Degree grab rail (left and right hand available)

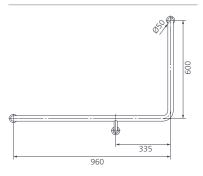
Can be installed to comply with **AS1428.1**

HF817-LH HF817-RH

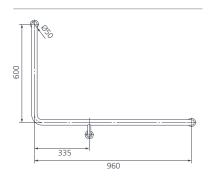


Rail size	Diameter 32mm
Application	Domestic and commercial care
Options	Left and Right hand versions available
Fixing	Brass base and connector with secure flange pin and cover to conceal wall fixings.
Installation	Can be installed to comply with AS1428.1 (load rating > 1100 N)
Materials	Satin stainless steel 304 (1.2mm thick railing tube)
Weight	2.1kg
Parts list	Grab rail, flange covers and fixings
Commercial warranty	15 years replacement parts and 1 year labour (refer to oliveri.com.au)
Maintenance and care instructions	All surfaces should be cleaned with mild liquid detergent or soap and water. Do not use cream cleaners or citrus based cleaning products, as they are abrasive. Use of unsuitable cleaning agents may damage the surface. Any damage caused in this way will not be covered by warranty.

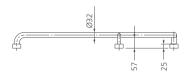
Front view (left hand)



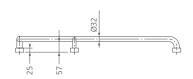
Front view (right hand)



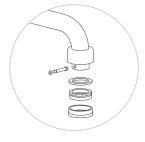
Side view (left hand)




Side view (right hand)



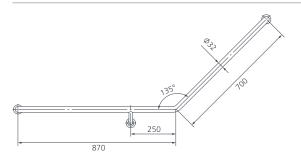
Concealed brass fixing mechanism



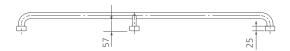


Rail size	Diameter 32mm
Application	Domestic and commercial care
Options	Left and Right hand versions available
Fixing	Brass base and connector with secure flange pin and cover to conceal wall fixings
Installation	Can be installed to comply with AS1428.1 (load rating > 1100 N)
Materials	Satin stainless steel 304 (1.2mm thick railing tube)
Weight	2.1kg
Parts list	Grab rail, flange covers and fixings
Commercial warranty	15 years replacement parts and 1 year labour (refer to oliveri.com.au)
Maintenance and care instructions	All surfaces should be cleaned with mild liquid detergent or soap and water. Do not use cream cleaners or citrus based cleaning products, as they are abrasive. Use of unsuitable cleaning agents may damage the surface. Any damage caused in this way will not be covered by warranty.

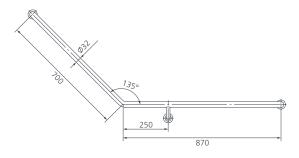
Front View (left hand)



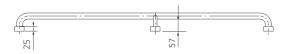
Side View (left hand)



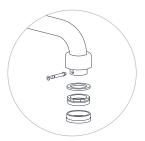
Front View (right hand)



Side view (right hand)



Concealed brass fixing mechanism

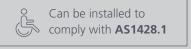


Care accessories

Folding care

shower seat

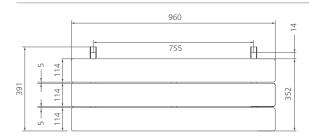
ACCHF02C



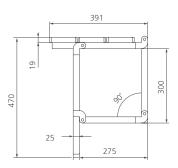


Application	Domestic and commercial care
Rating	Maximum load rating 120kg
Installation	Wall mounted. Seat can be folded up against the wall when not in use. Can be installed to comply with AS1428.1
Materials	Satin stainless steel 304 frame White WPC seat slats with rounded edges and slip-resistant surface.
Weight	8.6kg
Parts list	Frame, seat, all fixings (some assembly required)
Commercial warranty	5 years replacement parts and 1 year labour (refer to oliveri.com.au)
Maintenance and care instructions	All surfaces should be cleaned with mild liquid detergent or soap and water. Do not use cream cleaners or citrus based cleaning products, as they are abrasive. Use of unsuitable cleaning agents may damage the surface. Any damage caused in this way will not be covered by warranty.

Top view



Side view



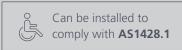
Care accessories

Care toilet

back rest

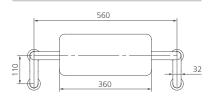
ACCBRRC



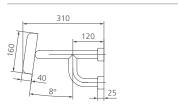


Rail size	Diameter 32mm
Application	Domestic and commercial care
Fixing	Brass base and connector with secure flange pin and cover to conceal wall fixings
Installation	Wall mounted. Can be installed to comply with AS1428.1
Materials	Satin stainless steel 304 (1.2mm thick railing tube) Polyethene cushion
Weight	3.2kg
Parts list	Backrest, flange covers and fixings
Commercial warranty	years replacement parts and 1 year labour (refer to oliveri.com.au)
Maintenance and care instructions	All surfaces should be cleaned with mild liquid detergent or soap and water. Do not use cream cleaners or citrus based cleaning products, as they are abrasive. Use of unsuitable cleaning agents may damage the surface. Any damage caused in this way will not be covered by warranty.

Front view



Side view



Care accessories

Vienna lock-in single flap

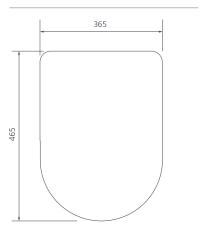
grey care toilet seat

ACC201-4CG

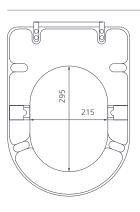


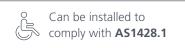
Application	Domestic and commercial care
Options	Blue version also available
Fixing	Supplied with snap toggles for installation to pan
Installation	Can be installed to comply with AS1428.1
Materials	UF compression moulded seat; stainless steel 304 hinges
Weight	1.8kg
Parts list	Seat, hinges, hinge covers and fixings
Commercial warranty	5 years replacement parts and 1 year labour (refer to oliveri.com.au)
Maintenance and care instructions	All surfaces should be cleaned with mild liquid detergent or soap and water. Do not use cream cleaners or citrus based cleaning products, as they are abrasive. Use of unsuitable cleaning agents may damage the surface. Any damage caused in this way will not be covered by warranty.

Top view



Seat view





Care accessories

Vienna lock-in single flap

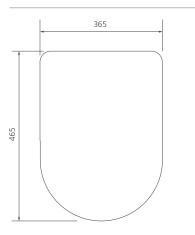
blue care toilet seat

ACC201-6CB

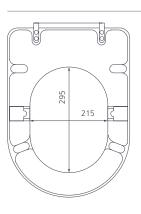


Application	Domestic and commercial care
Options	Grey version also available
Fixing	Supplied with snap toggles for installation to pan
Installation	Can be installed to comply with AS1428.1
Materials	UF compression moulded seat; stainless steel 304 hinges
Weight	1.8kg
Parts list	Seat, hinges, hinge covers and fixings
Commercial warranty	5 years replacement parts and 1 year labour (refer to oliveri.com.au)
Maintenance and care instructions	All surfaces should be cleaned with mild liquid detergent or soap and water. Do not use cream cleaners or citrus based cleaning products, as they are abrasive. Use of unsuitable cleaning agents may damage the surface. Any damage caused in this way will not be covered by warranty.

Top view



Seat view








Venice care handle pin lever

suit 25mm basin mixer

Chrome SPB0227

Compatible tapware models:

VE103500CR Venice Curved Basin Mixer VE104500CR Venice Curved Tower Basin Mixer VE106500CR Venice Straight Basin Mixer VE107500CR Venice Straight Tower Basin Mixer VE109500CR Venice Uplift Basin Mixer VE110500CR Venice Uplift Tower Basin Mixer



Also available in:



Brushed nickel SPB0252

Compatible tapware models:

VE103504BN Venice Curved Basin Mixer VE104504BN Venice Curved Tower Basin Mixer VE106504BN Venice Straight Basin Mixer VE107504BN Venice Straight Tower Basin Mixer VE109504BN Venice Uplift Basin Mixer VE110504BN Venice Uplift Tower Basin Mixer



Gunmetal SPB0254

VE103505GM Venice Curved Basin Mixer VE104505GM Venice Curved Tower Basin Mixer VE106505GM Venice Straight Basin Mixer VE107505GM Venice Straight Tower Basin Mixer VE109505GM Venice Uplift Basin Mixer VE110505GM Venice Uplift Tower Basin Mixer



Matte black SPB0228

VE103506MB Venice Curved Basin Mixer VE104506MB Venice Curved Tower Basin Mixer VE106506MB Venice Straight Basin Mixer VE107506MB Venice Straight Tower Basin Mixer VE109506MB Venice Uplift Basin Mixer VE110506MB Venice Uplift Tower Basin Mixer



Classic gold SPB0256

VE103503CG Venice Curved Basin Mixer VE104503CG Venice Curved Tower Basin Mixer VE106503CG Venice Straight Basin Mixer VE107503CG Venice Straight Tower Basin Mixer VE109503CG Venice Uplift Basin Mixer VE110503CG Venice Uplift Tower Basin Mixer



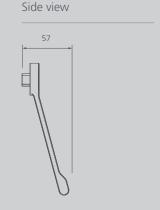
Maintenance and care instructions

All surfaces should be cleaned with mild liquid detergent or soap and water. Do not use cream cleaners or citrus based cleaning products, as they are abrasive. Use of unsuitable cleaning agents may damage the surface. Any damage caused in this way will not be covered by warranty.

Top view

39

159



Care handles




Venice care handle pin lever

suit 35mm wall mixer

Chrome SPB0229

Compatible tapware models:

VE111504BN Venice Wall Mixer VE112504BN Venice Wall Mixer with Diverter VE105504BN Venice Curved Wall Mixer Set VE108504BN Venice Straight Wall Mixer Set



Also available in:



Brushed nickel SPB0252

Compatible tapware models:

VE111504BN Venice Wall Mixer VE112504BN Venice Wall Mixer with Diverter VE105504BN Venice Curved Wall Mixer Set VE108504BN Venice Straight Wall Mixer Set



Gunmetal SPB0254

VE111505GM Venice Wall Mixer VE112505GM Venice Wall Mixer with Diverter VE105505GM Venice Curved Wall Mixer Set VE108505GM Venice Straight Wall Mixer Set



Matte black SPB0228

VE111516MB Venice Wall Mixer VE112516MB Venice Wall Mixer with Diverter VE105516MB Venice Curved Wall Mixer Set VE108516MB Venice Straight Wall Mixer Set



Classic gold SPB0256

VE111503CG Venice Wall Mixer VE112503CG Venice Wall Mixer with Diverter VE105503CG Venice Curved Wall Mixer Set VE108503CG Venice Straight Wall Mixer Set

Style	Extended lever length handle
Compatible tapware	Oliveri Venice wall mixers
Finish	Chrome, Brushed nickel, Gunmetal, Matte black and Classic gold
Materials	Zinc casting
Weight	0.09kg
Commercial warranty	15 years part, 10 years finish, 1 year labour (refer to oliveri.com.au)

Maintenance and care instructions

All surfaces should be cleaned with mild liquid detergent or soap and water. Do not use cream cleaners or citrus based cleaning products, as they are abrasive. Use of unsuitable cleaning agents may damage the surface. Any damage caused in this way will not be covered by warranty.

Top view



Side view



Care handles



Essente care handle

for goose neck mixer

Stainless steel **ACCH001**

Compatible tapware models:

SS2520 Essente Stainless Steel Goose Neck Mixer SS2525 Essente Stainless Steel Goose Neck Pull Out Mixer SS2570 Essente Stainless Steel Square Goose Neck Mixer SS2575 Essente Stainless Steel Square Goose Neck Pull Out Mixer

Also available in:



Gunmetal ACCH004

Compatible tapware models:

SS2525-GM Essente Gunmetal Goose Neck Pull Out Mixer SS2575-GM Essente Gunmetal Square Goose Neck Pull Out Mixer



Matte black ACCH003

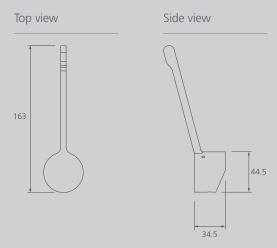
SS2525-BL Essente Black Goose Neck Pull Out Mixer SS2575-BL Essente Black Square Goose Neck Pull Out Mixer



Brushed gold ACCH002

SS2525-AU Essente Brushed Gold Goose Neck Pull Out Mixer SS2575-AU Essente Brushed Gold Square Goose Neck Pull Out Mixer





Style	Extended lever length handle
Compatible tapware	Oliveri Essente goose neck mixers
Finish	Natural (stainless steel), Gunmetal, Matte black and Brushed gold
Materials	304 Grade stainless steel
Weight	0.14kg
Commercial warranty	7 years part, 1 year labour (5 years finish: PVD finishes only) (refer to oliveri.com.au)
Maintenance and care instructions	All surfaces should be cleaned with mild liquid detergent or soap and water. Do not use cream cleaners or citrus based cleaning products, as they are abrasive. Use of unsuitable cleaning agents may damage the surface. Any damage caused in this way will not be covered by warranty.

Care handles

Essente care handle

for swivel mixer

ACCH005

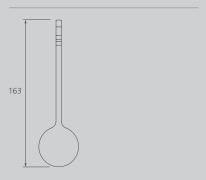
Compatible tapware models:

SS2510 Essente Stainless Steel Swivel Mixer SS2515 Essente Stainless Steel Swivel Pull Out Mixer

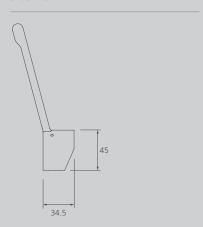


Style	Extended lever length handle
Compatible tapware	Oliveri Essente swivel mixers
Finish	Natural (stainless steel)
Materials	304 Grade stainless steel
Weight	0.14kg
Commercial warranty	7 years part, 1 year labour (refer to oliveri.com.au)
Maintenance and care instructions	All surfaces should be cleaned with mild liquid detergent or soap and water. Do not use cream cleaners or citrus based cleaning products, as they are abrasive. Use of unsuitable cleaning agents may damage the surface. Any damage caused in this way will not be covered by warranty.





Side view





Olivéri