



### KITCHEN COLLECTION


AUSTRALIA














# Family Business

#### TRADITION AND INNOVATION

Gessi is a family story, founded in 1992 by the visionary Umberto and his son Gian Luca. Rooted in the heart of Valsesia, the company seamlessly blends craftsmanship, innovation, and sustainability, becoming a symbol of Made in Italy and global lifestyle. In recent years, Gian Luca's sons, Nicolò and Emanuele, have passionately carried forward the family tradition, contributing to the company's growth. This commitment is reflected in the wellness of both people and the local community, while preserving our heritage and the territory that hosts us.





# Talented People

#### FOSTERING EXCELLENCE AND GROWTH

A fundamental strategic asset, our real human capital writes daily the history of Gessi. A climate of respect, loyalty and trust, while listening to the market, creates a positive environment in which everyone can express their potential. Refined materials, innovative processes and tailor-made technologies are the result of this commitment, blending craftsmanship and innovation into unparalleled excellence. This is Made in Gessi.

COMPETENCE COMMITMENT PROGRESS

9

**GESSI KITCHEN COLLECTION** 



# The Art of Manufacturing

Gessi maintains strong roots in its home territory and carries out each production phase in-house, ensuring 100% of its product components are made in Europe. The Company boasts state-of-the-art production technology, ensuring the highest standards of product quality.

10

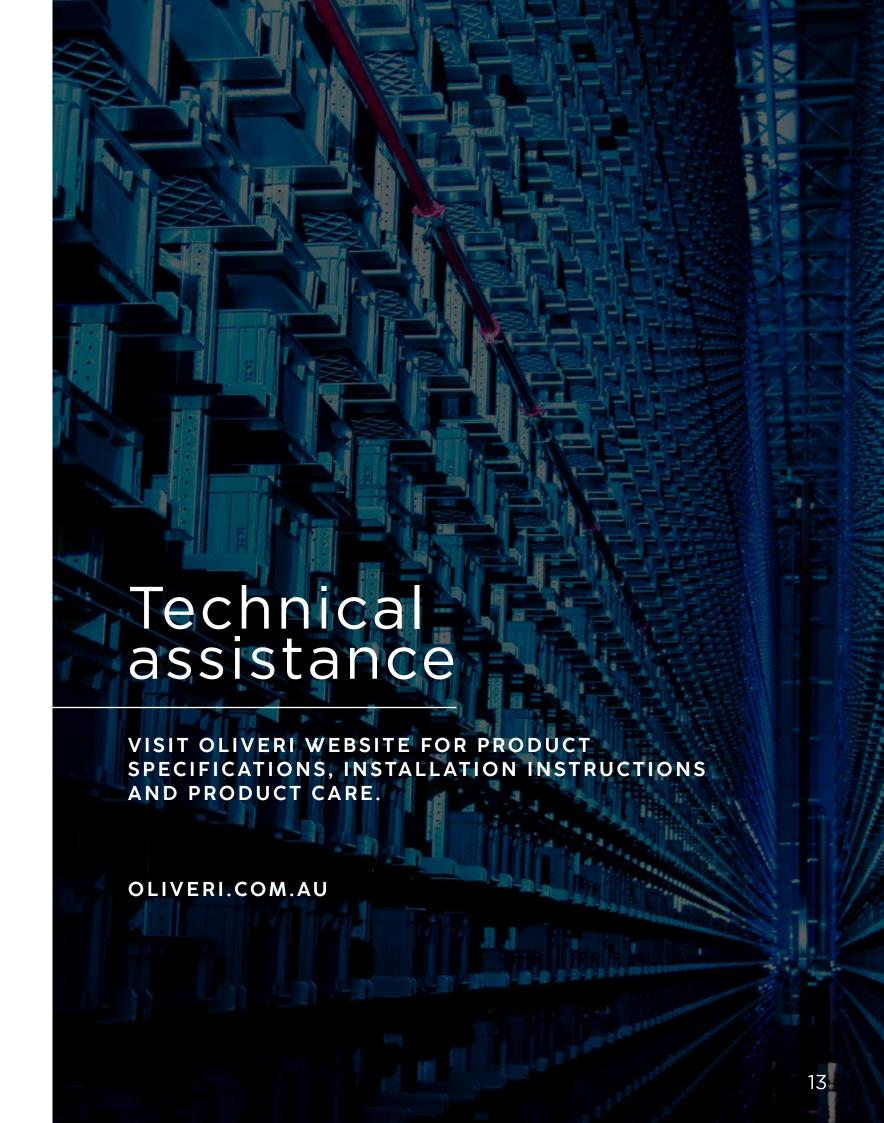


### Our World CERTIFICATIONS

The Integrated Quality and Environmental Management System governs the entire company and is oriented towards continuous improvement. Gessi has been certified for the company's production method and systems according to UNI EN ISO 9001 since 1996. Gessi represents a very rare case of a company that possesses a triple certification for quality, environment and safety. Gessi boasts product quality and conformity certificates issued by the most renowned certification bodies around the world. They guarantee consumers that Gessi products possess quality and safety characteristics in accordance with local regulations, market requirements and legal constraints. The effort to continuously improve and exceed the certified quality standards confirms the unique and exclusive value of our products.







# KITCHEN COLLECTION

# **INDEX**

17151	page	110	60053	page	75	60431	page	99
17153	page	111	60055	page	73	60433	page	101
17175	page	112	60061	page	79	60435	page	103
17177	page	113	60071	page	89	60537	page	119
17191	page	109	60073	page	83	60538	page	118
17315	page	133	60075	page	128	60541	page	120
17316	page	132	60077	page	129	60542	page	121
50009	page	127	60201	page	64	60620	page	34
50103	page	131	60203	page	65	60622	page	35
50105	page	130	60205	page	63	60634	page	33
60016	page	42	60120	page	40	60650	page	54
60018	page	44	60220	page	41	60652	page	55
60022	page	43	60411	page	96	60664	page	53
60024	page	45	60413	page	97	60670	page	56
60051	page	74	60429	page	95	60672	page	57







#239 STAINLESS STEEL #031 CHROME

#149 BRUSHED NICKEL

#299 MATTE BLACK

#279 MATTE WHITE



#298 GLOSS WHITE











#246 BRIGHT GOLD PVD











#707 BRUSHED BLACK PVD







#716 BRUSHED GOLD PVD



#102 GLOSS BLACK



**#985** ONYX



#851 GLOSS RED

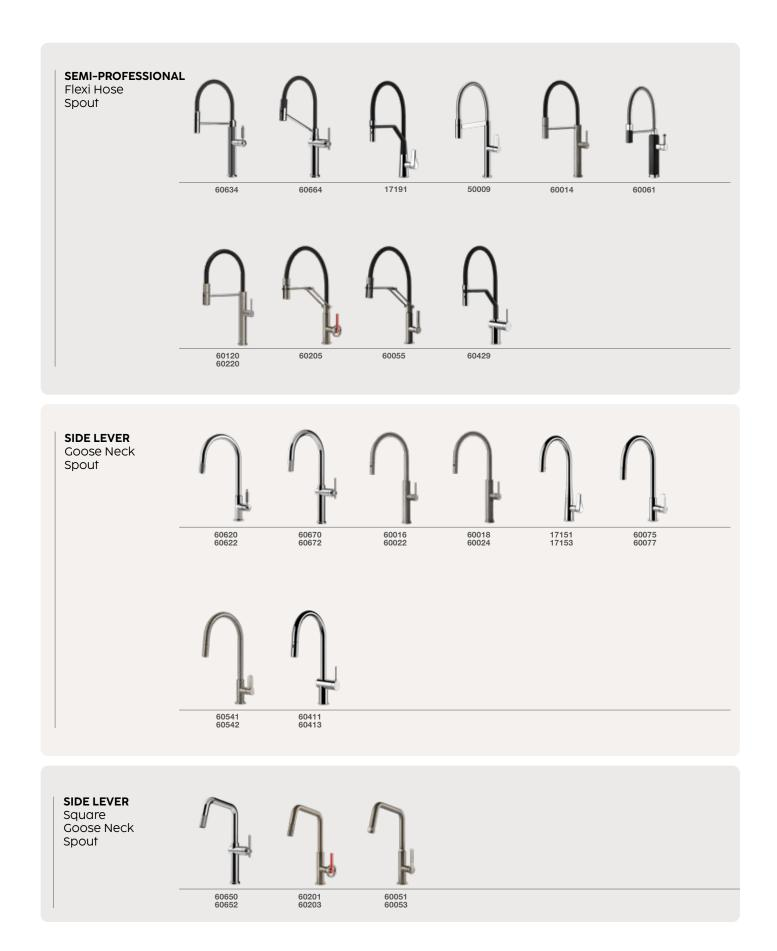
#### MIXERS BY COLLECTION

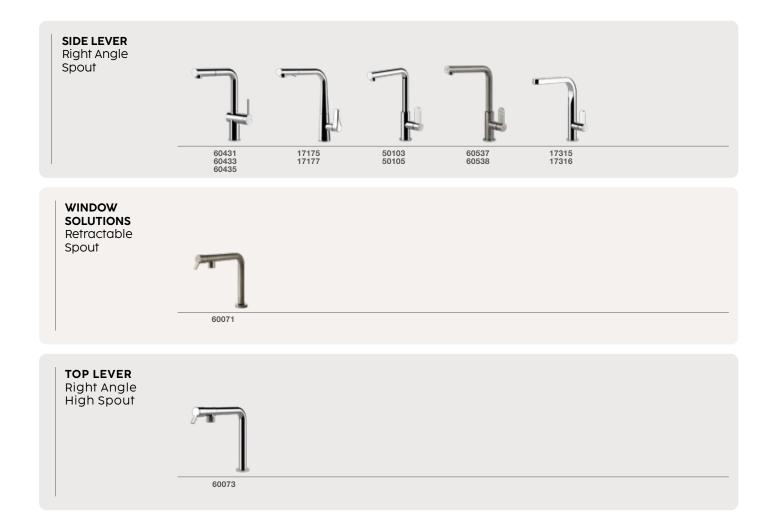


16 GESSI KITCHEN COLLECTION

MIXERS BY DESIGN STYLE

MIXERS BY DESIGN STYLE





18 GESSI KITCHEN COLLECTION 19

#### AT A GLANCE

#### **EXTRACTIBLE HANDSHOWER**

Pull out hand showers provide the greatest freedom of movement. Press the button to switch from a softer aerated flow to a forceful jet spray. The hand shower mixers (single and double jet) are equipped with specially designed components that minimize limestone deposits and also includes a non-return check valve.



EXTRACTIBLE HANDSHOWER



#### **GESSI SHINE SURFACE**

The special Gessi plating process ensures surfaces are resistant to stains guaranteeing a long lasting and durable sheen to your finish.



#### **SWIVELLING SPOUT**

All kitchen mixers have a rotating spout, up to a maximum of 360°.



ROTATION ANGLE



#### **CARTRIDGE TESTING**

All mixers utilise ceramic disk cartridges that are tested to 70000 opening/closing movements; this correspond to 10 years of use by an average family of four. In the tests performed by Gessi, the cartridges did not fail until more than 200,000 opening and closing movements using medium/hard water. In addition, a "hammer test" is performed, which involves the rapid operation of the mixer, which exposes the cartridge to a sudden shock caused by the water pressure. The test is classified as a pass when the cartridge still operates at a water pressure of up to 50 bar.











MIXERS BY SPOUT FUNCTION

			1				
			lal)				
			Flexi Hose (Semi-Professional)		_	22	
			Profe		nction	nction	
			i-ime		1 fur	2 fur	2
			se (S	g g	ower	ower	Vindo
	۶	Page	× ×	Swivelling	Handshower 1 function	Handshower 2 functions	Under Window
	Item	Pa	Fle	Š	Η̈́	Ξ	5
VENTI20	60634	33	•				
VENTI20	60620	34		•			
VENTI20	60622	35	Ļ		٠.	L _	L _
GESSI316	60120	40	•			•	
GESSI316	60220	41	•			•	
GESSI316	60016	42		٠			
GESSI316	60022	43				•	
GESSI316	60018	44		٠			
GESSI316	60024	45				•	
HABITO	60664	53	•			•	
HABITO	60650	54		•			
HABITO	60652	55			•		
HABITO	60670	56		•			
HABITO	60672	57			•		
OFFICINE V	60205	63	•			•	
OFFICINE V	60201	64		•			
OFFICINE V	60203	65			•		
OFFICINE GESSI	60055	73	•			•	
OFFICINE GESSI	60051	74		•			
OFFICINE GESSI	60053	75			•		
HAPPY	60061	79	•	_			
FISSO	60073	85		•			
SU&GIU	60071	91					•
INEDITO	60429	97	•			•	
INEDITO	60411	98		•			
INEDITO	60413	99				•	
INEDITO	60431	101		•			
INEDITO	60433	103			•		
INEDITO	60435	105					
PROTON	17191	111	•			•	
PROTON	17151	112		•			
PROTON	17153	113			•		
PROTON	17175	114		•			
PROTON	17177	115					
ACCIAIO	60538	120		•			
ACCIAIO	60537	121			•		
ACCIAIO	60541	122		•			
ACCIAIO	60542	123			•		
HELIUM	50009	129	•		•		
HELIUM	60075	130		•			
HELIUM	60077	131			•		
HELIUM	50105	132					
HELIUM	50103	133			•		
HELIUM	17315	135			•		
HELIUM	17316	134					
, ILLIOIVI	17010	104		_			

MIXERS BY COLOUR

LOUR			Chrome	Brushed Nickel	Stainless Steel	itt Black	itt Black / Brushed Nickel	Bright Copper PVD	Brushed Copper PVD	Brushed Black PVD	ırm Bronze PVD	Brushed Brass PVD	Bright Gold PVD	Nickel PVD	Brushed Gold PVD	Matte White	Gloss White	Gloss Black	Gloss Red	×x
	Series	Page	#031 Chr	#149 Bru	#239 Sta	#299 Matt	#599 Matt	#030 Brig	#708 Bru	# <b>707</b> Bru	#726 Warm	#727 Bru	#246 Brig	# <b>720</b> Nic	#716 Bru	#279 Mat	#298 Glo	#102 Glo	#851 Glo	#985 Onyx
VENTI20	60634	33	*	*	#	#	#	#	*	*	#	#	#	*	*	#	#	#	#	#
VENTI20	60620	34	•	•						•				•	•					
VENTI20	60622	35	•	•					•	•										
GESSI316	60120	40								•										
GESSI316	60220	41			•	•			•	•	•									
GESSI316	60016	42			•	•			•	•	•									
GESSI316	60022	43			•	•			•	•	•									
GESSI316	60018	44			•	•			•	•	•									
GESSI316					•	•			•	•	•	•								
HABITO	60024 60664	45 53	•		_			_		· :	•	_	_		_					
HABITO	60650	53	•	•		•			•	•	•									
HABITO	60652	55	•	•		•			•	•										
HABITO	60670	56	•	•		•			•	•										
HABITO	60670	57	•	•		•				•										
OFFICINE V	60205	63	•							·										
OFFICINE V	60203		•	•		•														
		64	•	•		•														
OFFICINE V	60203	65				<b></b>		_				_					_			-
OFFICINE GESSI	60055	73	•	•			•		•	•	•									
OFFICINE GESSI	60051	74	•	•			•		•	•	•									
OFFICINE GESSI HAPPY	60053	75	•	•	_		•	<u> </u>	•	·	•	_	_							_
FISSO	60061	79	•	•		•														
SU&GIU	60073	85 91	•	•					•	•					•					
INEDITO	60429	97	•							· :		_		_						
INEDITO	60411	98	•	•		•				_			_							
INEDITO	60413	99	•	•		•														
INEDITO	60431	101	•	•		•				•	•				•					
INEDITO	60433	103	•	•		•		•	•	•	•		•		•					
INEDITO	60435	103	•	•		•		_	_	_	_		<u> </u>		_					
PROTON	17191	111	•	•		•														
PROTON	17151	112	•	•		•														
PROTON	17153	113	•	•		•														
PROTON	17175	114	•	•		•														
PROTON	17177	115	•	•		•														
ACCIAIO	60538	120					_	-				-					-			
ACCIAIO	60537	121			•															
ACCIAIO	60541	122			•															
ACCIAIO	60542	123			•															
HELIUM	50009	129									-									
HELIUM	60075	130	•	•		•														
HELIUM	60077	131	•	•		•														
HELIUM	50105	132	•	•		•														
HELIUM	50105	132	•	•		•														
HELIUM	17315		•	•		•														•
		135	•	•		•														•
HELIUM	17316	134	•	•		•														•

22 GESSI KITCHEN COLLECTION 23

### KITCHEN COLLECTION

SINK MIXERS







### BRINGING LIFE TO THE PLAYFUL ESSENCE AND SENSE OF STYLE OF THE ROARING '20S.

Released in 2020, the Venti20 is a re-imagining of a by-gone era with a confidence and enthusiasm for life. This distinctive design incorporates elements from one of the most influential periods of 20th century art and design – perfectly adapted for contemporary living.









60634#720 Goose Neck Semi-Professional Mixer

#### THE SPIRIT OF THE TIMES

With measured retro notes, but without longing for nostalgic replicas, the VENTI20 collection was conceived by GESSI together with the Spanish designer and artist, Lazaro Rosa Violan.





# VENTI2O



60622#149 Goose Neck Pull Out Mixer



Goose Neck Semi-Professional Mixer

1

≤ Ø35 mm

*№* 360°

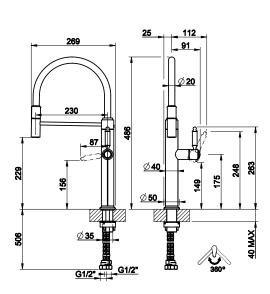
Ø25 mm

031 Chrome

707 Brushed Black PVD

708 Brushed Copper PVD 716 Brushed Gold PVD

720 Nickel PVD







707 BRUSHED BLACK PVD

720 NICKEL PVD

Special Order

149 BRUSHED NICKEL

716 BRUSHED GOLD PVD

708 BRUSHED COPPER PVD

Special Order

Special Order

Goose Neck Swivel Mixer



*№* 360°

Ø25 mm

031 Chrome

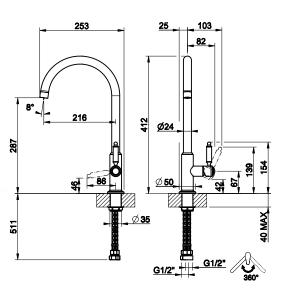
Brushed Nickel

707 Brushed Black PVD

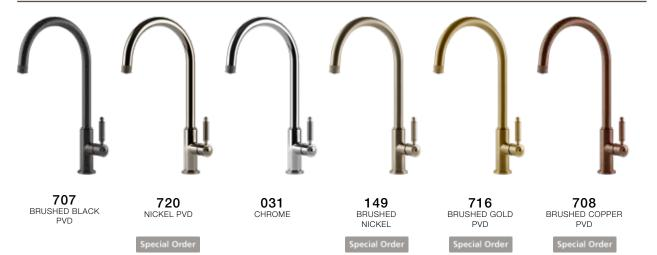
708 Brushed Copper PVD

716 Brushed Gold PVD

720 Nickel PVD



FINISHES



60622

Goose Neck Pull Out Mixer

\_\_\_\_1

≠ Ø35 mm

*№* 360°

Ø25 mm

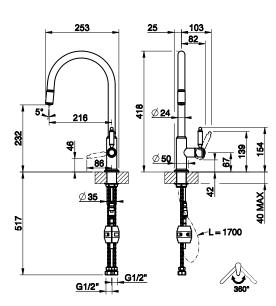
031 Chrome

707 Brushed Black PVD

708 Brushed Copper PVD

716 Brushed Gold PVD

720 Nickel PVD





FINISHES



707 BRUSHED BLACK PVD

720 NICKEL PVD


Special Order

031 CHROME

149 BRUSHED NICKEL Special Order 716 BRUSHED GOLD PVD

Special Order

708 BRUSHED COPPER PVD Special Order






### STEEL, AN EXTRAORDINARY MATERIAL FOR AN EXTRAORDINARY DESIGN

A noble and precious material, long lasting, resilient and aesthetically pleasing, 316 stainless steel is a material that elevates the Gessi 316 range with simplicity and sophistication in this eye-catching cylindrical design.





#### MECCANICA TEXTURE OR SMOOTH FINISH

The exclusive manufacturing process and finish of GESSI's 316 stainless steel tapware creates pieces of exceptional taste, perfect for those who love engineered precision, and want to give their kitchen a refined touch.



SMOOTH 39

# **SMOOTH**

Goose Neck Semi-Professional Spray Mixer

**2** 

≤ Ø35 mm

*№* 360°

Ø Ø Ø 25 mm

239 Stainless Steel

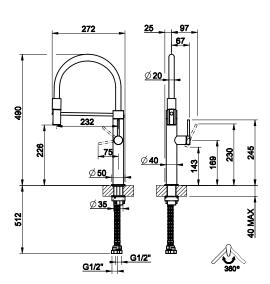
299 Matte Black

707 Brushed Black PVD


708 Brushed Copper PVD

726 Warm Bronze PVD

727 Brushed Brass PVD



#### FINISHES



## **MECCANICA**

Goose Neck Semi-Professional

**Z** 2

≠ Ø35 mm

Spray Mixer

*№* 360°

Ø Ø 25 mm

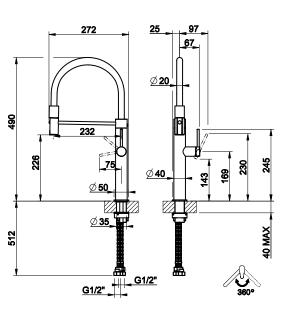
239 Stainless Steel

299 Matte Black

707 Brushed Black PVD

708 Brushed Copper PVD 726 Warm Bronze PVD

727 Brushed Brass PVD





FINISHES



707 BRUSHED BLACK PVD

727 BRUSHED BRASS PVD

Special Order

239 STAINLESS STEEL 299 MATTE BLACK

Special Order

726 WARM BRONZE PVD

708 BRUSHED COPPER PVD

Special Order Special Order

# SMOOTH **60016**

Goose Neck Swivel Mixer

≠ Ø35 mm

*№* 360°

Ø Ø 25 mm

239 Stainless Steel

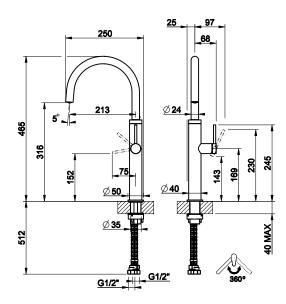
299 Matte Black

707 Brushed Black PVD


708 Brushed Copper PVD

726 Warm Bronze PVD

727 Brushed Brass PVD



FINISHES



# 5MOOTH 60022

Goose Neck Pull Out Spray Mixer

**2** 2

≠ Ø35 mm

& 360°

Ø25 mm

239 Stainless Steel

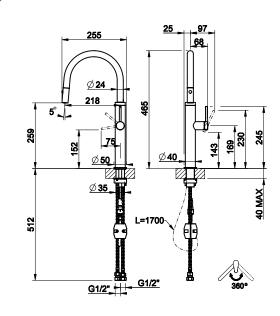
299 Matte Black

707 Brushed Black PVD

708 Brushed Copper PVD


726 Warm Bronze PVD

727 Brushed Brass PVD





FINISHES



42 GESSI KITCHEN COLLECTION

### **MECCANICA** 60018

Goose Neck Swivel Mixer

≠ Ø35 mm

*№* 360°

Ø25 mm

239 Stainless Steel

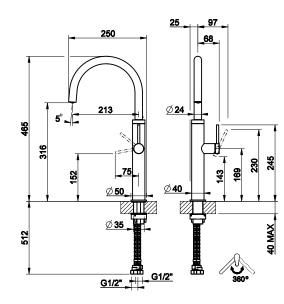
Matte Black

Brushed Black PVD


708 Brushed Copper PVD

726 Warm Bronze PVD

727 Brushed Brass PVD



FINISHES



# **MECCANICA**

Goose Neck Pull Out Spray Mixer

**2** 

≠ Ø35 mm

*№* 360°

Ø25 mm

239 Stainless Steel

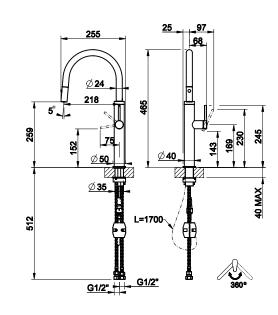
299 Matte Black

707 Brushed Black PVD

708 Brushed Copper PVD

726 Warm Bronze PVD

727 Brushed Brass PVD





FINISHES



707 BRUSHED BLACK

Special Order

**727** BRUSHED BRASS PVD

Special Order

239 STAINLESS STEEL

299 MATTE BLACK

Special Order

726 WARM BRONZE PVD Special Order

708 BRUSHED COPPER PVD Special Order

**GESSI KITCHEN COLLECTION** 





### A COMBINATION OF ELEGANCE AND TECHNICAL REFINEMENT

This distinctive Gessi style is defined by the study of simple lines, which give the aesthetic of Habito a formal, clean appearance, enhanced by a lavish attention to detail. The tap body, elegantly slender, gives a majesty and grandeur that make Habito the champion of the kitchen.







60652#726 Square Goose Neck Pull Out Mixer

# HABITO







Goose Neck Semi-Professional Spray Mixer

**1** 

≤ Ø35 mm

*№* 360°

Ø35 mm

031 Chrome

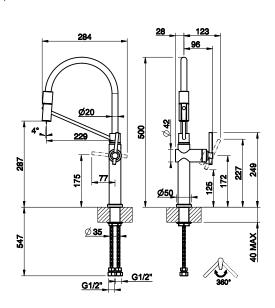
149 Brushed Nicke

299 Matte Black

707 Brushed Black PVD

708 Brushed Copper PVD

726 Warm Bronze PVD









707 BRUSHED BLACK PVD

149 BRUSHED NICKEL

031 CHROME 299 MATTE BLACK

Special Order

9 BLACK

726 WARM BRONZE E

708
BRUSHED COPPER
PVD

Special Order

Special Order

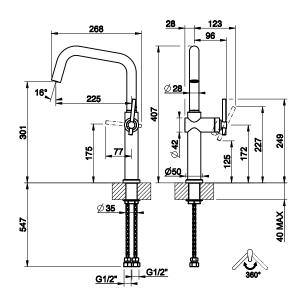
Special O

Special Order

Square Goose Neck Swivel Mixer



- ≠ Ø35 mm
- *№* 360°
- Ø35 mm
- 031 Chrome
- Brushed Nickel
- Matte Black
- Brushed Black PVD
- **708** Brushed Copper PVD
- 726 Warm Bronze PVD



### FINISHES



707 BRUSHED BLACK PVD

149 BRUSHED NICKEL

Special Order

Special Order

CHROME

299 MATTE BLACK

WARM BRONZE PVD Special Order Special Order

708 BRUSHED COPPER PVD

Special Order

## 60652

Square Goose Neck Pull Out Mixer

\_ 1

≠ Ø35 mm

*№* 360°

Ø35 mm

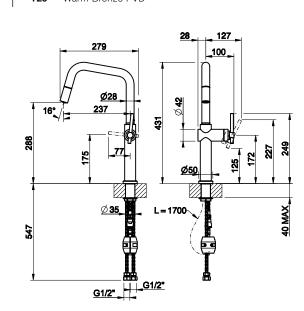
031 Chrome

Brushed Nickel

299 Matte Black

707 Brushed Black PVD **708** Brushed Copper PVD

726 Warm Bronze PVD









707 BRUSHED BLACK PVD

Special Order

149 BRUSHED NICKEL

031 CHROME

Special Orde

299 MATTE BLACK

726 WARM BRONZE PVD

Special Order

708 BRUSHED COPPER PVD Special Order

Goose Neck Swivel Mixer



*№* 360°

Ø35 mm

031 Chrome

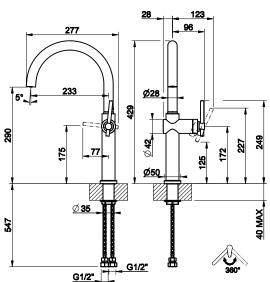
Brushed Nickel

Matte Black


Brushed Black PVD

**708** Brushed Copper PVD

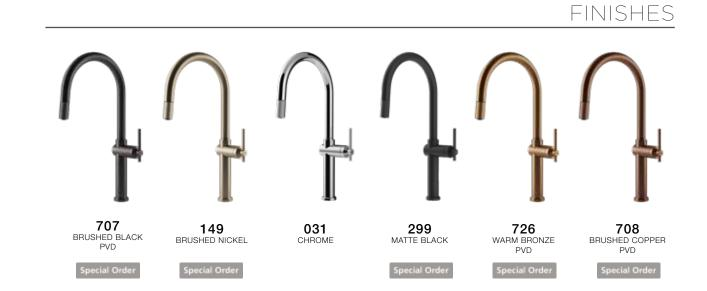
726 Warm Bronze PVD



G1/2"









# OFFICINE V

A modern take on the classic characteristics of early twentieth century industrialisation.

The Officine V Collection from Gessi is a new series that revisits, with a modern take, the classic characteristics of early twentieth century industrialisation. Available with a swivelling spout, pull out or semi-professional flexi hose, Officine V stands out for its distinctive industrial style.





# OFFICINE V collection





60203#299 Square Goose Neck Pull Out Mixer



Goose Neck Semi-Professional Spray Mixer

**2** 2

≤ Ø35 mm

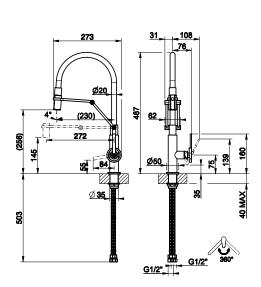
*№* 360°

Ø25 mm

031 Chrome

149 Brushed Nickel

599 Matte Black / Brushed Nickel





#### FINISHES



**599** MATTE BLACK / BRUSHED NICKEL 031 CHROME 149 BRUSHED NICKEL

Special Order

Special Order

62

63

Square Goose Neck Swivel Mixer



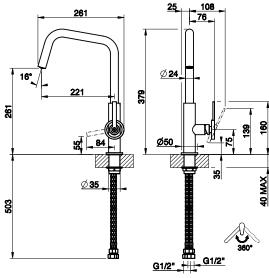
*№* 360°

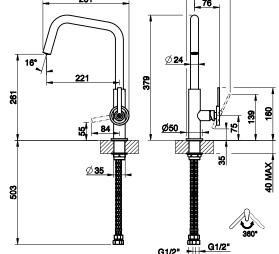
Ø25 mm

031 Chrome

149 Brushed Nickel

299 Matte Black





FINISHES



# 60203

Square Goose Neck Pull Out Mixer

五 1

≠ Ø35 mm

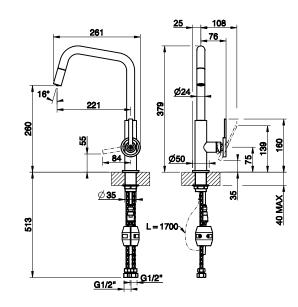
*№* 360°

Ø25 mm

031 Chrome


149 Brushed Nickel

299 Matte Black





FINISHES





DESIGN\_GESSI STYLE STUDIO GESSI PATENT

# OFFICINE - GESSI collection

### AN INSPIRED NEW 'MECHANICAL' DESIGN WITH AN INDUSTRIAL CHIC STYLE.

Gessi's Officine collection has its origins in the growing popularity of 'industrial' style; a movement that has influenced the interior design of private and commercial architectural practice in recent years.

With its aesthetic characterised by materials, forms and finishes that are typical of a 'production' or 'manufacturing' environment, the Officine range has a strong, iconic, utilitarian look and feel.









OFFICINE - GESSI collection

60053#149 Square Goose Neck Pull Out Mixer







60055#149 Goose Neck Semi-Professional Spray Mixer





Goose Neck Semi-Professional Spray Mixer

**2** 2

≠ Ø35 mm

*№* 360°

Ø25 mm

031 Chrome

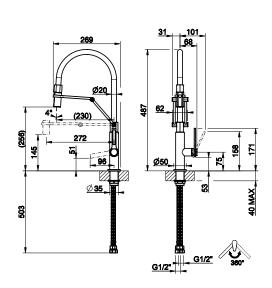
149 Brushed Nickel

599 Matte Black / Brushed Nickel

707 Brushed Black PVD

**708** Brushed Copper PVD

726 Warm Bronze PVD





FINISHES



707 BRUSHED BLACK PVD

Special Order

149 BRUSHED NICKEL

Special Order

031 CHROME

Special Order

**599**MATTE BLACK /
BRUSHED NICKEL

726 WARM BRONZE PVD

708 BRUSHED COPPER PVD

Special Order

Special Order

Square Goose Neck Swivel Mixer



*№* 360°

Ø25 mm

031 Chrome

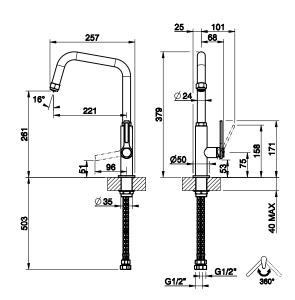
Brushed Nickel

Matte Black / Brushed Nickel

Brushed Black PVD

**708** Brushed Copper PVD

726 Warm Bronze PVD



FINISHES



707 BRUSHED BLACK PVD

Special Order

BRUSHED NICKEL Special Order

149

031

599 MATTE BLACK / BRUSHED NICKEL Special Order

**726**WARM BRONZE PVD Special Order

708 BRUSHED COPPER PVD Special Order

### 60053

Square Goose Neck Pull Out Mixer

1

≠ Ø35 mm

*№* 360°

Ø25 mm

031 Chrome

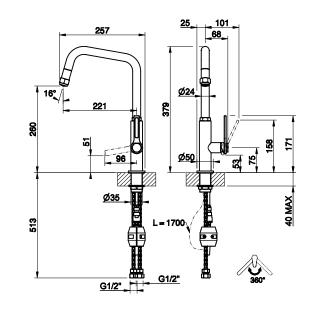
149 Brushed Nickel

599 Matte Black / Brushed Nickel

707 Brushed Black PVD

708 Brushed Copper PVD

**726** Warm Bronze PVD





FINISHES



707 BRUSHED BLACK PVD

Special Order

149 BRUSHED NICKEL

Special Order

031 CHROME **599** MATTE BLACK / BRUSHED NICKEL Special Order

726 WARM BRONZE PVD

708 BRUSHED COPPER PVD

Special Order Special Order



DESIGN\_GESSI STYLE STUDIO GESSI PATENT



## GESSI'S DESIGN RECALLS IN A CREATIVE WAY THE OPTIMISTIC SPIRIT OF THE FIFTIES AND THEIR ICONIC STYLE

Celebrating the height of mid-20th Century modernism, the Happy Collection from Gessi recalls the optimistic spirit of the fifties and its distinctive industrial design.

Iconic objects of the 50's and 60's are universally recognised as enduring examples of quintessential modernism. Inspired by these products, the Happy Collection elegantly, and playfully, recalls and revises the style of this iconic era; from the choice of finishes to pure, bold aesthetic details.



Goose Neck Semi-Professional Mixer

**1** 

≠ Ø35 mm

*№* 360°

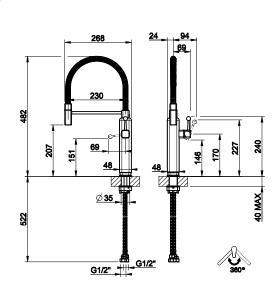
Ø Ø Ø 25 mm

851 Gloss Red102 Gloss Black

299 Matte Black

298 Gloss White

279 Matte White





### FINISHES



102 GLOSS BLACK

299 MATTE BLACK



298 GLOSS WHITE



279 MATTE WHITE

Special Order

851 GLOSSY RED

Special Order

Special Order

78



DESIGN\_GESSI STYLE STUDIO GESSI PATENT

# FISSO collection





Right Angle Swivel Mixer

≠ Ø35 mm

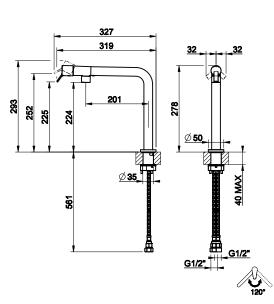
*№* 120°

Ø25 mm

031 Chrome

149 Brushed Nickel

299 Matte Black





FINISHES



299 MATTE BLACK

149 BRUSHED NICKEL 031 CHROME



DESIGN\_GESSI STYLE STUDIO GESSI PATENT



### A STYLISH AND PRACTICAL SOLUTION FOR MODERN KITCHENS

As living spaces become more flexible, the kitchen often opens onto the living room, or an alfresco area, sometimes with a sink under a window. In these situations, a sink mixer that can 'disappear' discreetly into the bench, and out of the way, is an ideal solution for an open workspace.

For this reason, Gessi has developed the Su&Giù or 'Up and Down' Collection: unique hide-away mixers with fully adjustable height.





### RETRACTABLE SPOUT

This unique series of hide-away retractable mixers can be lowered into the kitchen bench; and returned to their original height while remaining operable.

SU&GIU collection







60071#707 Retractable Spout Right Angle Mixer



Retractable Spout Right Angle Mixer



≠ Ø35 mm

*№* 360°

Ø25 mm

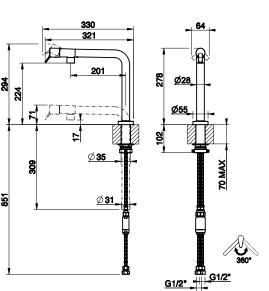
031 Chrome

149 Brushed Nickel

707 Brushed Black PVD

708 Brushed Copper PVD

716 Brushed Gold PVD





FINISHES



707 BRUSHED BLACK PVD

149 BRUSHED NICKEL

Special Order

031 CHROME

716 BRUSHED GOLD PVD

Special Order

708 BRUSHED COPPER PVD

Special Order

88



### AN ENDURING, MINIMALIST DESIGN, DRAWING INSPIRATION FROM PURE, GEOMETRIC FORMS.

Gessi's Inedito Collection brings a new purity of design to the kitchen; with a solid feel, pleasing proportions and a geometric style. Inedito, minimalistic and modern thanks to intersecting cylindrical shapes, rediscovers a style that elevates it beyond changeable fashion to an enduring design suitable for all kitchen styles.

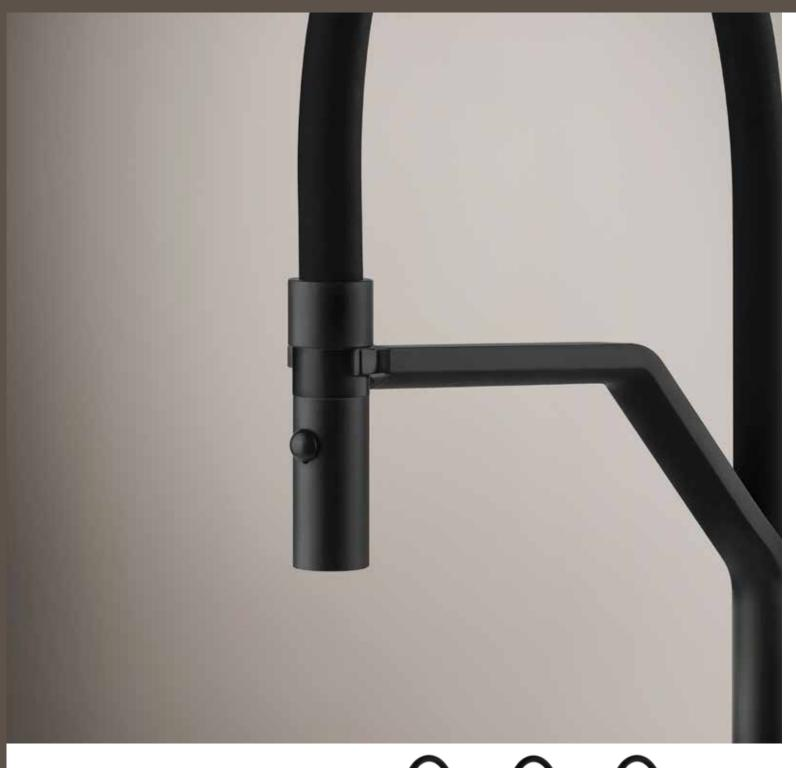








60413#149 Goose Neck Pull Out Spray Mixer



Goose Neck Semi-Professional Spray Mixer

**2** 2

≠ Ø35 mm

& 360°

Ø35 mm

031 Chrome

149 Brushed Nickel

299 Matte Black

707 Brushed Black PVD

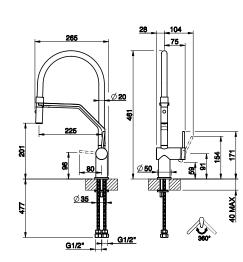
**030** Bright Copper PVD

708 Brushed Copper PVD

**726** Warm Bronze PVD

246 Bright Gold PVD

716 Brushed Gold PVD





FINISHES



716 BRUSHED GOLD PVD

Special Order

246 BRIGHT GOLD PVD 726 WARM BRONZE PVD

Special Order



708
BRUSHED COPPER E

Special Order

030 BRIGHT COPPER PVD

Special Order

707 BRUSHED BLACK PVD

**2** MATTE

299 MATTE BLACK

Special Order

149 BRUSHED NICKEL 031 CHROME

Special Order

94

Goose Neck Swivel Mixer



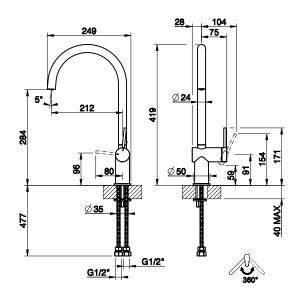
*№* 360°

Ø35 mm

031 Chrome

149 Brushed Nickel

299 Matte Black



FINISHES



## 60413

Goose Neck Pull Out Spray

**2** 2

≠ Ø35 mm

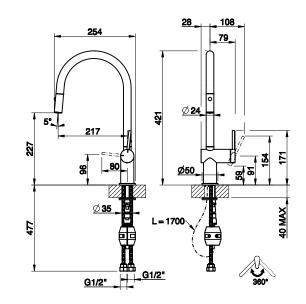
*№* 360°

Ø35 mm

031 Chrome

149 Brushed Nickel

299 Matte Black






FINISHES



031 CHROME 149 BRUSHED NICKEL 299 MATTE BLACK

Special Order

96



Right Angle Swivel Mixer

≠ Ø35 mm

*№* 360°

Ø35 mm

031 Chrome

149 Brushed Nickel

299 Matte Black

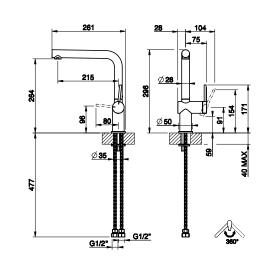
707 Brushed Black PVD

**030** Bright Copper PVD

708 Brushed Copper PVD726 Warm Bronze PVD

246 Bright Gold PVD

716 Brushed Gold PVD







716 BRUSHED GOLD PVD

Special Order

246 BRIGHT GOLD PVD 726 WARM BRONZE PVD

Special Order



708 BRUSHED COPPER PVD

Special Order


030 BRIGHT COPPER PVD Special Order

707 BRUSHED BLACK PVD

299 MATTE BLACK 149 BRUSHED NICKEL 031 CHROME

Special Order

Special Order



Right Angle Pull Out Mixer

五 1

≠ Ø35 mm

*№* 360°

Ø35 mm

031 Chrome

149 Brushed Nickel

Matte Black

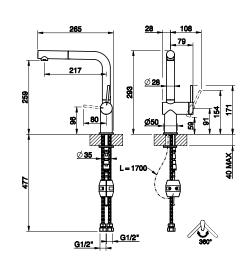
707 Brushed Black PVD

030 Bright Copper PVD

708 Brushed Copper PVD

726 Warm Bronze PVD 246 Bright Gold PVD

716 Brushed Gold PVD





FINISHES



716 BRUSHED GOLD PVD

Special Order

246 BRIGHT GOLD PVD

726 WARM BRONZE PVD

Special Order



708 BRUSHED COPPER PVD

Special Order

030 BRIGHT COPPER PVD

Special Order

707 BRUSHED BLACK PVD


299 MATTE BLACK

149 BRUSHED NICKEL

031 CHROME

Special Order Special Order

Special Order



Right Angle Pull Out Spray Mixer

**2** 2

≠ Ø35 mm

& 360°

Ø35 mm

031 Chrome

149 Brushed Nickel

299 Matte Black




FINISHES



031 CHROME

149 BRUSHED NICKEL 299 MATTE BLACK

Special Order





### A COMBINATION OF PERFECT PROPORTIONS AND PURE FORM.

Gessi's commitment to creative experimentation and innovation once again manifests itself in a design that transcends time and trend. The Proton Collection is elegant with a striking profile, created by the combination of organic and geometric styles. Equally suited to contemporary and classical interiors, the Proton is both relaxed and confident.









17177#149 Right Angle Pull Out Spray Mixer



Goose Neck Semi-Professional Spray Mixer

**2** 2

≠ Ø35 mm

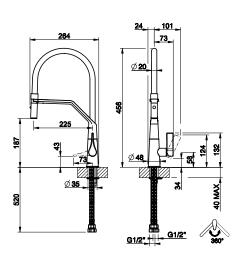
& 360°

Ø25 mm

031 Chrome

149 Brushed Nickel

299 Matte Black





FINISHES



031 CHROME

149 BRUSHED NICKEL

299 MATTE BLACK

Special Order

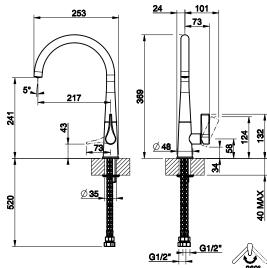
Goose Neck Swivel Mixer

≠ Ø35 mm

*№* 360°

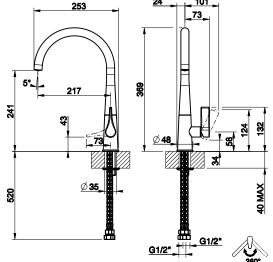
031 Chrome

299 Matte Black



Ø25 mm

149 Brushed Nickel



FINISHES



Special Order

## 17153

Goose Neck Pull Out Mixer

五 1

≠ Ø35 mm

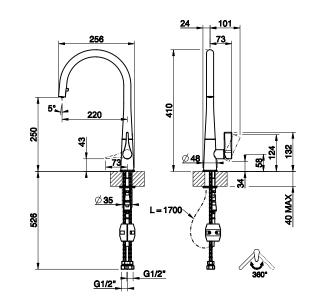
*№* 360°

Ø25 mm

031 Chrome

149 Brushed Nickel

299 Matte Black





FINISHES



Special Order

Right Angle Swivel Mixer

≠ Ø35 mm

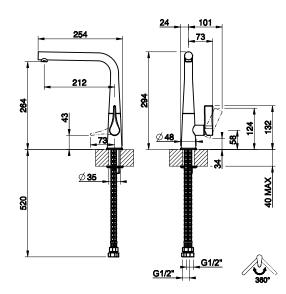
*№* 360°

Ø25 mm

031 Chrome

149 Brushed Nickel

299 Matte Black



FINISHES



### 17177

Right Angle Pull Out Spray

**2** 2

≠ Ø35 mm

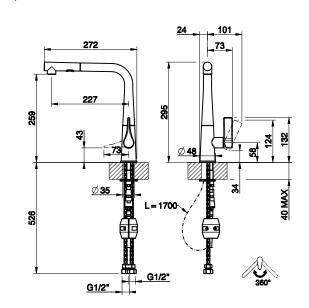
*№* 360°

Ø25 mm

031 Chrome

149 Brushed Nickel

299 Matte Black





FINISHES








### PURITY OF MATERIAL AND DESIGN.

Stainless steel is one of the few materials that boasts exceptional durability while maintaining an impeccable shine, timeless elegance, and intense color - with minimal maintenance required over time.

Acciaio 304 stainless steel tapware is pure in form, functionality and material use.

Fully recyclable, stainless steel can be regenerated and reused indefinitely, making the Acciaio a valuable contribution to reducing the consumption of natural resources.





# ACCIDECTION COLLECTION



60537#239 Right Angle Pull Out Mixer

# 60538 Right Angle Swivel Mixer ≠ Ø35 mm *№* 360° Ø25 mm 239 Stainless Steel Ø **24** FINISHES





239 STAINLESS STEEL

239 STAINLESS STEEL

112

# Goose Neck Swivel Mixer ≠ Ø35 mm *№* 360° Ø25 mm 239 Stainless Steel FINISHES

60541

## 60542

Goose Neck Pull Out Mixer

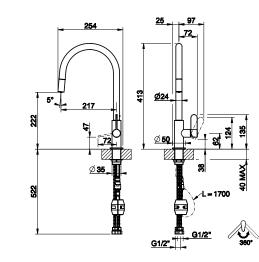
**1** 

≠ Ø35 mm

*№* 360°

Ø25 mm

239 Stainless Steel







239 STAINLESS STEEL















Goose Neck Semi-Professional Mixer

**1** 

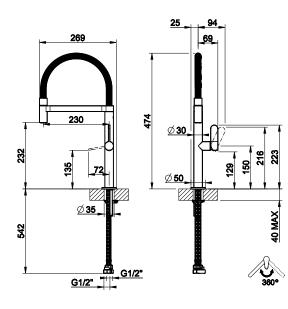
≠ Ø35 mm

& 360°

Ø25 mm

031 Chrome

149 Brushed Nickel





FINISHES



149 BRUSHED NICKEL

Goose Neck Swivel Mixer

≠ Ø35 mm

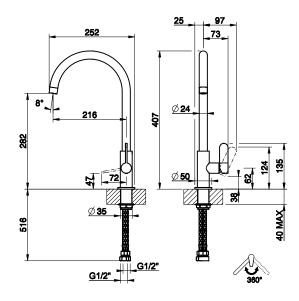
*№* 360°

Ø25 mm


031 Chrome

149 Brushed Nickel

299 Matte Black



FINISHES



60077

Goose Neck Pull Out Mixer

五 1

≠ Ø35 mm

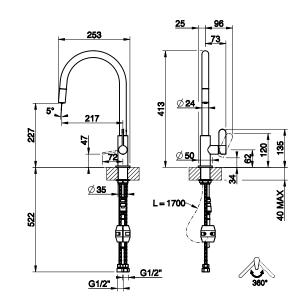
*№* 360°

Ø25 mm

031 Chrome

149 Brushed Nickel

299 Matte Black





FINISHES



Special Order

Right Angle Round Swivel Mixer

≠ Ø35 mm

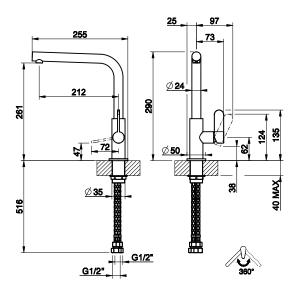
*№* 360°

Ø25 mm


031 Chrome

149 Brushed Nickel

299 Matte Black



FINISHES



## 50103

Right Angle Round Pull Out Mixer

五 1

≠ Ø35 mm

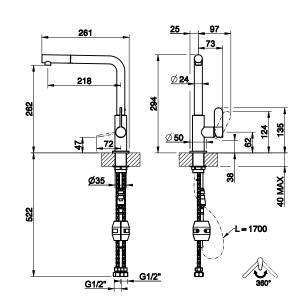
*№* 360°

Ø25 mm

031 Chrome

149 Brushed Nickel

299 Matte Black





FINISHES



Special Order

Right Angle Square Swivel Mixer

≠ Ø35 mm

*№* 360°

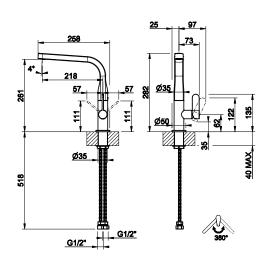
Ø25 mm

031 Chrome

149 Brushed Nickel

299 Matte Black

**985** Onyx



FINISHES



Special Order

## 17316

Right Angle Square Pull Out Mixer

五 1

≠ Ø35 mm

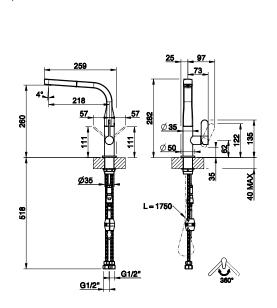
*№* 360°

Ø25 mm

031 Chrome

149 Brushed Nickel

299 Matte Black





FINISHES



Special Order

### KITCHEN COLLECTION

**CARE & MAINTENANCE** 

**SERVICE** 

WARRANTY

**SPECIAL ORDERS** 

### **CARE & MAINTENANCE**

GESSI S.p.A. products are manufactured in different materials to suit all market, design and functionality needs. The surfaces of the products manufactured by GESSI S.p.A., for both indoor and outdoor environments, are obtained using the best materials and approved production processes and they are constantly enhanced by advanced quality certification methods.

The resistance and durability of all the types of material mentioned above are closely linked to proper use, good maintenance and the use of suitable cleaning materials and products that preserve the original characteristics. Therefore, the appearance of spots of rust or limescale deposits are clear indications of incorrect or lack of cleaning and not the result of defects and/or poor quality of the materials used.

Therefore, in order to fully appreciate your Gessi product and preserve its aesthetic quality, consider the following:

- The pollutants found in rainwater or the limescale in mains water remain in the form of stains on the surface of the product once the water has evaporated. It is possible to prevent the formation of deposits and keep your product clean by always drying it with a soft cloth.
- DETERGENTS, SOLVENTS, CHEMICAL AGENTS, ABRASIVE SPONGES, WIRE WOOL, ALCOHOL, PRODUCTS
  CONTAINING CHLORINE AND ITS DERIVATIVES, ETC. MUST NOT BE USED as these may irreparably damage
  the product surfaces, thus compromising their aesthetic qualities, brightness and satin finish. REGULARLY CLEAN
  THE PRODUCT WITH ONLY WATER AND A NEUTRAL SOAP, WIPING IT DRY WITH A SOFT DISPOSABLE
  CLOTH.
- Regularly clean the filters upstream of the product, in addition to those mentioned above, after having disassembled them and removed the limescale obstructing the outlets. Regularly clean the distribution points too, for example by slightly rubbing the distribution nozzles so as to free them of any limescale and keep the diffuser clean.
- When using spray-on soap, spray it onto a clean cloth or sponge, NEVER directly on the product.

### **CLEANING GUIDELINES**

### **PVD FINISHES**

FINISH	PROPERTIES	SUGGESTED PRODUCTS (*)	PRODUCTS TO AVOID	CLEANING TOOLS AND CLOTHS (**)	MAINTENANCE (***)	WARNINGS
#030 BRIGHT COPPER #720 NICKEL #246 BRIGHT GOLD #707 BRUSHED BLACK #708 BRUSHED COPPER #726 WARM BRONZE #716 BRUSHED GOLD #727 BRUSHED BRASS	Scratchproof, high resistance	Ethyl alcohol, specific glass cleaner, multifoam, isopropyl alcohol	Unipol, solvent, bleach, chlorine products	White sponge, microfibre cloth, paper cloth	In order to prevent limescale stains, clean and dry the product properly with a soft cloth <b>right after each use</b> . In case of limescale stains, apply a solution of vinegar and water, then rinse and accurately dry with a cloth	Do not mix different cleaning products together: such products, if mixed, could cause chemical reactions that could damage the finish  Perform the cleaning in the direction of brushing. Otherwise, the finish may be scratched. Do not mix different cleaning products together: such products, if mixed, could cause chemical reactions that could damage the finish may be scratched. Do not mix direction of brushing. Otherwise, the finish may be scratched. Do not mix different cleaning products together: such products, if mixed, could cause chemical reactions that could damage the finish

### **GALVANIC FINISHES**

FINISH	PROPERTIES	SUGGESTED PRODUCTS (*)	PRODUCTS TO AVOID	CLEANING TOOLS AND CLOTHS (**)	MAINTENANCE (***)	WARNINGS
#031 CHROME	Fingerprint proof, scratchproof,high resistance, easy to clean, corrosion resistant	Ethyl alcohol, specific glass cleaner, multifoam, isopropyl alcohol	Solvent	White sponge, microfibre cloth, paper cloth		Do not mix different cleaning products together: such products, if mixed, could cause chemical reactions that could damage the finish
#149 BRUSHED NICKEL #985 ONYX	Scratchproof, easy to clean	Ethyl alcohol, specific glass cleaner, multifoam, isopropyl alcohol	Solvent, unipol (paste)	White sponge, microfibre cloth, paper cloth	In order to prevent limescale stains, clean and dry the product properly with a soft cloth <b>right after each use</b> . In case of limescale stains, apply a solution of vinegar and water, then rinse and accurately dry with a cloth	Perform the cleaning in the direction of brushing. Otherwise, the finish may be scratched. Do not mix different cleaning products together: such products, if mixed, could cause chemical reactions that could damage the finish
#239 STAINLESS STEEL	Fingerprint proof, scratchproof, high resistance, easy to clean, corrosion resistant Stainless Steel	Specific glass cleaner, multifoam, isopropyl alcohol	Solvent, chloride products, bleach, silver cleaning products	White sponge, suede cloth, nylon sponge (for persistent dirt)		Do not use steel wool pads. perform the cleaning in the direction of brushing. Otherwise, the finish may be scratched, do not mix different cleaning products together: such products, if mixed, could cause chemical reactions that could damage the finish

### **VARNISHED FINISHES**

FINISH	PROPERTIES	SUGGESTED PRODUCTS (*)	PRODUCTS TO AVOID	CLEANING TOOLS AND CLOTHS (**)	MAINTENANCE (***)	WARNINGS
#299 MATTE BLACK #279 MATTE WHITE #102 GLOSS BLACK #298 GLOSS WHITE #851 GLOSS RED	Fingerprint proof, corrosion resistant, easy to clean	Specific glass cleaner, multifoam, liquid soap di- luted with water, isopropyl alcohol	Ethyl alcohol, degreaser, limescale remover, unipol (paste), solvent, bleach, chlorine products	White sponge, microfibre cloth, paper cloth	In order to prevent limescale stains, clean and dry the product properly with a soft cloth <b>right after each use.</b> In case of limescale stains, apply a solution of vinegar and water, then rinse and accurately dry with a cloth	Do not mix different cleaning products together: such products, if mixed, could cause chemical reactions that could damage the finish

### **CLEANING GUIDELINES**

(\*) SPECIFIC GLASS CLEANER: use on low dirt. Spray the product on a sponge or cloth and wipe the surface. Dry accurately.

**MULTIFOAM**: use to remove grease and fingerprints. Spray on a cloth, wipe the surface and dry thoroughly **ETHYL ALCOHOL**: suitable for removing grease residues or persistent dirt. Wet the cloth with a little amount of it, wipe the surface and dry accurately

**ISOPROPYL ALCOHOL**: indicated for removing grease residues. Put a little product on a cloth, wipe the surface and dry very well.

**UNIPOL** (WARNING: THIS ABRASIVE PASTE MAY SCRATCH THE FINISH): use to remove chrome stains, and polish steel surfaces. Put it on a cloth, wipe the surface, then wipe with a cloth soaked with specific glass cleaner and dry properly.

\*\*) WHITE SPONGE: Suitable for cleaning lightly persistent dirt. Wipe the sponge over the surface. CAUTION: CLAN SOFTLY

MICROFIBRE CLOTH: Suitable for removing dust. <u>CAUTION: BEFORE WIPING, CHECK THERE ARE NO RESIDUES THAT COULD SCRATCH THE SURFACE.</u>

**PAPER CLOTH:** Suitable for removing dust. It can also be sprayed with cleaning products (do NOT spray such products directly on the surface). CAUTION: BEFORE WIPING, CHECK THAT THERE ARE NO RESIDUES THAT COULD SCRATCH THE SURFACE.

(\*\*\*) AFTER CLEANING WITH WATER, <u>DRY EACH SURFACE IMMEDIATELY</u> TO PREVENT THE APPEARANCE OF LIMESCALE STAINS. THE USE OF DEIONIZED WATER WILL PREVENT THE FORMATION OF SUCH STAINS. CLEAN THE SURFACES FREQUENTLY TO AVOID EXCESSIVE DIRT OR FINGERPRINTS AND TO MINIMIZE THE CLEANING EFFORT, COST AND THE RISK OF SCORING/ALTERING THE FINISH.

### (\*\*\*\*) INSTRUCTIONS FOR STAINLESS STEEL SURFACES CLEANING:

Brushed stainless steel may show fingerprints in the early stages of installation, but these will become less noticeable after the first few cleanings. The most effective products for removing fingerprints or other types of stains are water with soap or a mild detergent.

Stainless steel with a mirror finish can be cleaned with specific products usually used for cleaning glass: most importantiv. they must not contain chlorides. Do not use abrasive products as they can leave irreparable scratches on stainless steel surfaces. Alternatively, to remove contamination, a specific stainless steel cleaning product containing phosphoric acid may be used, carefully rinsing with clean water and drying. It is advisable to treat the entire stainless steel surface to avoid stains.

Traces of mortar and cement can be treated with a solution containing a small amount of phosphoric acid. Rinse with water (preferably deionized water to reduce the risk of leaving stains) and dry. Never use any type of product specifically designed for mortar removal or diluted hydrochloric acid: if these are accidentally used or spilled on stainless steel, rinse thoroughly with clean water.

DO NOT USE PRODUCTS CONTAINING CHLORIDE (ESPECIALLY CHLORIDRIC ACID), HYPOCHLORIC ACID CANDYGINS, OR PRODUCTS USED TO CLAN SILVER. If accidentally spilled on any stainless steel surface, rinse thoroughly.

To remove light dirt or fingerprints, use a damp cloth or suede leather; for more persistent dirt, nylon sponges are recommended.

<u>DO NOT USE ABRASIVE WOOL PADS AND NON-INOX WOOL PADS:</u> in addition to scratching, they can leave carbon steel deposits that, in the presence of humidity, could result in rust stains.

On polished finishes with a unidirectional surface texture, cleaning should be done with movements that follow the direction of the finish, not across it. To avoid contamination by iron particles, it is necessary to ensure that the cleaning tools chosen have not been previously used on carbon steel. In fact, materials for cleaning stainless steel workpieces must be reserved exclusively for this purpose.

### **SERVICE & WARRANTY**

### IF YOU ENCOUNTER A PROBLEM

For service and warranty enquiries, please contact Oliveri Solutions for assistance or visit the Oliveri website for further information.

Ph: (08) 8348 6444 (choose the after sales service and warranty option)

Email: warranty@oliveri.com.au

Or visit the oliver website: oliveri.com.au

### **WARRANTY - GESSI KITCHEN COLLECTION ONLY**

For GESSI Kitchen Collection warranty details, terms and conditions, visit the Oliveri website: oliveri.com.au

### **SPECIAL ORDERS - GESSI**

### **TERMS & CONDITIONS**

Each Special Order is subject to the following terms and conditions:

- Special Orders cannot be cancelled.
- Due to the nature of Special Orders, Oliveri is unable to provide refunds for change of mind.
- Special Orders may have additional lead times of 12 weeks or greater.
- Special Orders are subject to Oliveri's Terms of Sale. In the event of any conflict between these terms and the Terms of Sale, these terms will prevail.

GESSI KITCHEN COLLECTION EDITION 1.0 2025 COPYRIGHT © GESSI SPA

The images and descriptions included in our literature do not constitute an obligation of an accurate realization of the product, the details and the measurement included are to be used as a guide and maybe modified without notice. Possibile mistakes and/or misprints of current catalogue will not be object of dispute.

Oliveri Solutions Pty Ltd 51 Naweena Road Regency Park SA 5010 Ph 08 8348 6444 sales@oliveri.com.au oliveri.com.au

